9

**Research Article** 

# Comparison of the efficacy of one, two, and third doses of BNT162b2 in patients suffering from cardiovascular diseases, respiratory diseases, and diabetes against COVID-19

Saif Aldeen Jaber<sup>1,2</sup>, Mohamed Saadh<sup>1</sup>

1 Faculty of Pharmacy, Middle East University, Amman, Jordan

2 Applied Science Research Center, Applied Science Private University, Amman, Jordan

Corresponding author: Saif Aldeen Jaber (dr.saifjaber.j61@gmail.com)

Received 20 November 2022 • Accepted 17 January 2023 • Published 21 February 2023

**Citation:** Jaber SA, Saadh M (2023) Comparison of the efficacy of one, two, and third doses of BNT162b2 in patients suffering from cardiovascular diseases, respiratory diseases, and diabetes against COVID-19. Pharmacia 70(1): 155–159. https://doi.org/10.3897/ pharmacia.70.e97777

### Abstract

The COVID-19 pandemic has had a major impact on human health around the world. Given the speed of the spread of the disease and its impact on people's lives, different countries including Jordan issued approval for the emergency use of the mRNA vaccine BNT162b2 for COVID-19. This respiratory disease has led to an increased risk of complications and significant mortality in patients with pre-existing medical conditions such as respiratory disease, cardiovascular disease, and diabetes. Vaccination against COVID-19 is recommended for people with chronic diseases to reduce the risk of infection, hospitalization, and death. The BNT162b2 vaccine has shown high efficacy in healthy adults. The results of our study suggest a high efficacy of the BNT162b2 vaccine in patients with diabetes and cardiovascular after the second and third doses compared to the first dose of the vaccine. Vaccine efficacy for the third dose was similar to that for the third dose while the effectiveness did not change between the first, second, and third doses in respiratory diseases.

In conclusion, receiving second and third doses of the COVID-19 vaccine was associated with a decreased risk of mortality and hospitalization compared with the first dose. Unfortunately, the efficacy of the first, second, and third doses was similar in respiratory patients.

#### Keywords

Covid-19, Vaccines, Diseaes, third dose, death, hospitalization

# Introduction

For emergency use of mRNA vaccine BNT162b2 for COVID-19 was issued by the US Food and Drug Administration (FDA) on December 11, 2020. The efficacy of a vaccine against death, hospitalization, and infection has been demonstrated in observational studies and randomized controlled trials (Ioannou et al. 2022; Saadh and Jaber 2022). The pandemic of the coronavirus disease 2019 (COVID-19), which was caused by severe acute respiratory syndrome coronavirus 2 (SARS-CoV-2), had a great impact on human health. COVID-19 has led to significant mortality and an increased risk of developing COVID-19 complications in patients with pre-existing health conditions such as cardiovascular disease diabetes, metabolic syndrome, and hypertension (Naruse et al. 2021; Saadh

Copyright Jaber SA, Saadh M. This is an open access article distributed under the terms of the Creative Commons Attribution License (CC-BY 4.0), which permits unrestricted use, distribution, and reproduction in any medium, provided the original author and source are credited.



and Jaber 2022). Vaccination for COVID-19 is recommended in patients with cardiovascular disease. The COVID-19 mRNA BNT162b2 vaccine has shown promising safety and efficacy in humans without pre-existing obvious comorbidities (Naruse et al. 2021).

The Pfizer – BioNTech BNT162b2 vaccine is based on an mRNA consisting of nucleoside-modified mRNA encoding a mutated form of the full-length SARS-COV-2 spike (S) protein that is stabilized in perfusion conformation as an immunogenic molecule or lipase-antigen-encapsulated antigen aids. The vaccine is given three weeks apart, intramuscularly, as two injections. BNT162b2 provides protection by triggering an immune system response to SARS-CoV-2 infection with spike (S) protein (Granados-Riveron and Aquino-Jarquin 2021). Because this vaccine only delivers mRNA encoding SARS-CoV-2 spike (S) protein, the immune response elicited is the production of immunoglobulin (Ig) M, IgA isotopes, and anti-S-RBD IgG, with the potential to neutralize inhibition of binding of RBD to cognate ACE2 receptors (Granados-Riveron and Aquino-Jarquin 2021). Vaccination for COVID-19 should be prioritized in diabetics, and patients with cardiovascular disease (Pal et al. 2021; Naruse et al. 2021). A cohort study showed that the efficacy of the BNT162b2 vaccine against infection and hospitalization after three doses was greater than the efficacy one month after the second dose (Tartof et al. 2022). This study aims to compare the efficacy of the first, second, and third doses of the BNT162b2 COVID-19 vaccine in patients with cardiovascular diseases, respiratory diseases, and diabetes.

#### Materials and methods

The study was conducted in the period from July 2021 to February 2022 in hospitals in Jordan. A total of 1917 patients who received one (n = 320; group 1), two (n = 1006; group 2), or three doses (n = 591; group 3) of (BNT162b2) COVID-19 vaccine participated in this study. Patients who participated in the study had one of the following chronic conditions: cardiovascular disease, respiratory disease, and diabetes. The mean age of the patients was 53 ± 17 years, 38% (728) were women, 62% (1189) were men, and 33% (633) of the participants were smokers. We calculated individually the percentage of groups of patients with cardiovascular disease, respiratory disease, and diabetes for death, infection without hospitalization, and infection with hospitalization to compare results and determine the efficacy of the (BNT162b2) COVID-19 vaccine.

#### Results

The number of deaths in all patients decreased with the additional dose of vaccine, except in patients with respiratory diseases where fewer patients died after the second dose compared to the number of deaths after the first dose (total percentage of deaths for the three diseases after first and second dose 34.74 and 13.12%, respectively), but there were similar percentages of deaths after the third dose (total percentage of deaths for the three diseases after second and third dose 13.12 and 13.03%, respectively). In patients with cardiovascular disease, the number of infected hospitalized patients decreased following the second and third doses of the vaccine, whereas the number of infected non-hospitalized patients increased following the second dose (Tables 1, 2, Fig. 1).

In patients with respiratory diseases, there was similar in the number of hospitalized and infected non-hospitalized patients after the second dose of the vaccine and a decrease in the number after the third dose of the vaccine. In patients with diabetes, there was a reduction in the number of deaths, infected hospitalized and non-hospitalized patients with each dose of the vaccine (Tables 1, 2, Figs 1–3).

#### Discussion

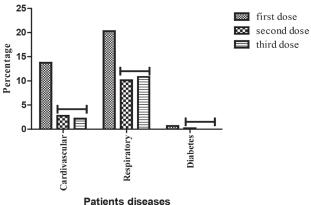
Immunity to SARS-CoV-2 induced by two doses of the BNT162b2 vaccine has been observed in various settings after a period of time which was confirmed by our study (Andrews et al. 2021; Chemaitelly et al. 2021; Goldberg et al. 2021; Rosenberg et al. 2021; Self et al. 2021; Skowronski et al. 2021; Tartof et al. 2021, 2022). However, after the third dose of BNT162b2, the level of protection against SARS-CoV-2 was similar in all patients who participated in our study. Our results are consistent with the results of other studies (Lasagna et al. 2022; Romero-Ibarguengoitia et al. 2022; Spitzer et al. 2022). In patients with cardiovas-

**Table 1.** Comparative Effectiveness of 1, 2, and 3-dose vaccination regimens.

Diseases	Complication	Pfizer 1 <sup>st</sup> dose (N=320)		Pfizer 2 <sup>nd</sup> dose (N=1006)		Pfizer 3 <sup>rd</sup> dose (N=591)		X <sup>2</sup> for disease	X <sup>2</sup> for complication
		Ν	%	Ν	%	N	%	_	
Cardiovascular	Death	44	13.75	28	2.78	13	2.20	0.57	0.61
diseases	Infected without hospitalization	34	10.36	252	25.05	146	24.70		
	Infected with hospitalization	59	18.44	80	7.95	57	9.64		
Respiratory	Death	65	20.31	102	10.14	64	10.83	0.49	0.57
diseases	Infected without hospitalization	2	0.63	56	5.57	31	5.25		
	Infected with hospitalization	81	25.31	425	42.25	247	41.79		
Diabetes	Death	2	0.68	2	0.2	0	0.00	0.62	0.61
	Infected without hospitalization	26	8.13	60	5.96	33	5.58		
	Infected with hospitalization	7	2.19	1	0.10	0	0.00		

Table 2. Comparative Effectiveness of 2, and 3-dose vaccination regimens.

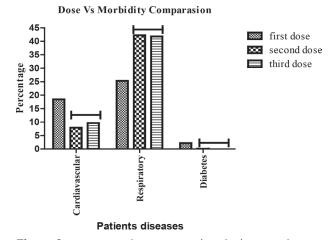
Diseases	Complication	Pfizer 2 <sup>nd</sup> dose (N=1006)		Pfizer 3 <sup>rd</sup> dose (N=591		X <sup>2</sup> for disease	X <sup>2</sup> for complication
	-	Ν	%	N	%		
Cardiovascular diseases	Death	28	2.78	13	2.20	0.018	0.021
	Infected without hospitalization	252	25.05	146	24.70		
	Infected with hospitalization	80	7.95	57	9.64		
Respiratory diseases	Death	102	10.14	64	10.83	0.023	0.019
	Infected without hospitalization	56	5.57	31	5.25		
	Infected with hospitalization	425	42.25	247	41.79		
Diabetes	Death	2	0.2	0	0.00	0.22	0.13
	Infected without hospitalization	60	5.96	33	5.58		
	Infected with hospitalization	1	0.10	0	0.00		



Patients diseases

**Dose Mortility Morbidity Comparasion** 

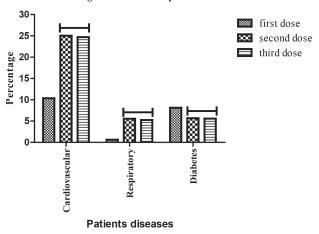
**Figure 1.** Comparison between 1<sup>st</sup>, 2<sup>nd+,</sup> and 3<sup>rd</sup> vaccine dose regarding mortality rate.



**Figure 2.** Comparison between 1<sup>st</sup>, 2<sup>nd+,</sup> and 3<sup>rd</sup> vaccine dose regarding morbidity rate.

cular disease, the number of infected patients increased after the second dose of the vaccine, while the number of infected patients was similar after the third dose. Antonelli et al. (2022) observed that a decrease in immunity occurs in patients with heart disease who received the first but not the second dose of the vaccine, while Hall et al. (2021) showed that there is an increase in immunogenicity in transplant patients. Nurse et al. (2021) showed that a higher number of infected patients occurs in patients with heart disease after the first dose of the vaccine compared

**Dose Vs signs Absence Comparasion** 



**Figure 3.** Comparison between 1<sup>st</sup>, 2<sup>nd+,</sup> and 3<sup>rd</sup> vaccine dose regarding signs and symptoms absence.

to healthy patients (Hall et al. 2021; Naruse et al. 2021; Antonelli et al. 2022). According to Moreira et al. (2022), the efficacy of the third dose of the BNT162b2 vaccine is 95% regardless of age, race, sex, ethnicity, and pre-existing disease (Moreira et al. 2022).

In our study, the vaccine was most effective in patients with diabetes, where there were two deaths after the first dose, two after the second dose, and no deaths after the third dose. The number of infected diabetics who were not hospitalized also decreased with the increase in the number of vaccine doses. However, among diabetics who received the second dose, there were fewer hospitalizations than after the first dose, and a similar in the percentages of hospitalized patients occurred after the third dose. Papadokostaki et al. (2022) an observational study that showed that at least two doses of vaccine are necessary for people with diabetes to ensure an immune response (Papadokostaki et al. 2022). Hirotsu et al. (2022) showed that there is an increase in the percentage of antibodies in patients with diabetes one week after the second dose of the vaccine, while Evans et al. (2022) and Barin et al. (2022) showed that antibody depletion occurs two months after the introduction of the second dose of vaccine (Hirotsu et al. 2021; Barin et al. 2022; Evans et al. 2022). Saciuk et al. (2022) an observational study that showed a high degree of efficacy of the (BNT162b2) vaccine for the general population (91%, 93%, and 93% for death, hospitalization, and infection, respectively), and a slightly lower degree of efficacy in the elderly, diabetics, person with hypertension and obese (Saciuk et al. 2022). The (BNT162b2) vaccine did not eliminate the risk of death, or hospitalization, but did reduce the risk which is consistent with our results (Saadh and Jaber 2022; Saciuk et al. 2022).

According to Colaneri et al. (2021), a case study showed an exacerbation of asthma symptoms when the second dose of the BNT162b2 vaccine was introduced (Colaneri et al. 2021). Worsening of idiopathic pulmonary fibrosis is potentially associated with the BNT162b vaccine in a case study (Ghincea et al. 2022). Park et al. (2021) a case study also suggests that there is a potential link between worsening respiratory disease and the first dose of the BNT162b vaccine. Further studies involving more patients are needed to determine the effect of the

## References

- Andrews N, Tessier E, Stowe J, Gower C, Kirsebom F, Simmons R, Gallagher E, Chand M, Brown K, Ladhani SN, Ramsay M, Bernal JL (2021) Vaccine effectiveness and duration of protection of Comirnaty, Vaxzevria and Spikevax against mild and severe Covid-19 in the UK. New England Journal of Medicine. https://doi. org/10.1101/2021.09.15.21263583
- Antonelli M, Penfold RS, Merino J, Sudre CH, Molteni E, Berry S, Canas LS, Graham MS, Klaser K, Modat M, Murray B, Kerfoot E, Chen L, Deng J, Österdahl MF, Cheetham NJ, Drew DA, Nguyen LH, Pujol JC, Hu C, Selvachandran S, Polidori L, May A, Wolf J, Chan AT, Hammers A, Duncan EL, Spector TD, Ourselin S, Steves CJ (2022) Risk factors and disease profile of post-vaccination Sars-Cov-2 infection in UK users of the Covid symptom study app: a prospective, community-based, nested, case-control study. The Lancet Infectious Diseases 22: 43–55. https://doi.org/10.1016/S1473-3099(21)00460-6
- Barin B, Kasap U, Selçuk F, Volkan E, Uluçkan Ö (2022) Comparison of Sars-Cov-2 anti-spike receptor binding domain igg antibody responses after Coronavac, Bnt162b2, Chadox1 Covid-19 vaccines, and a single booster dose: a prospective, longitudinal population-based study. The Lancet Microbe 3: E274–E283. https://doi.org/10.1016/ S2666-5247(21)00305-0
- Chemaitelly H, Tang P, Hasan MR, Almukdad S, Yassine HM, Benslimane FM, Al Khatib HA, Coyle P, Ayoub HH, Al Kanaani Z, Al a E, Jeremijenko A, Kaleeckal AH, Latif AN, Shaik RM, Abdul Rahim HF, Nasrallah GK, Al Kuwari MG, Al Romaihi HE, Butt AA, Al-Thani MH, Al Khal A, Bertollini R, Abu-Raddad LJ (2021) Waning of Bnt162b2 vaccine protection against Sars-Cov-2 infection in Qatar. The New England Journal of Medicine 385: E83. https://doi. org/10.1056/NEJMoa2114114
- Colaneri M, De Filippo M, Licari A, Marseglia A, Maiocchi L, Ricciardi A, Corsico A, Marseglia G, Mondelli MU, Bruno R (2021) Covid vaccination and asthma exacerbation: might there be a link? International Journal Of Infectious Diseases 112: 243–246. https://doi. org/10.1016/j.ijid.2021.09.026
- Evans JP, Zeng C, Carlin C, Lozanski G, Saif LJ, Oltz EM, Gumina RJ, Liu S-L (2022) Neutralizing antibody responses elicited by Sars-Cov-2

BNT162b2 vaccine in patients with respiratory disease (Park et al. 2022; Saadh and Jaber 2022).

# Conclusion

Receiving the second and third doses of the COVID-19 vaccine was associated with a lower risk of mortality and hospitalization than receiving the first dose. Unfortunately, the effectiveness of the first, second, and third doses in respiratory patients was comparable.

## Acknowledgements

The author is grateful to the Middle East University (MEU), Amman, Jordan, for the financial support granted to cover the publication fee of this research article.

mrna vaccination wane over time and are boosted by breakthrough infection. Science Translational Medicine 14: Eabn8057. https://doi.org/10.1126/scitranslmed.abn8057

- Ghincea A, Ryu C, Herzog EL (2022) An acute exacerbation of idiopathic pulmonary fibrosis after Bnt162b2 mrna Covid-19 vaccination: a case report. Chest 161: E71–E73. https://doi.org/10.1016/j. chest.2021.07.2160
- Goldberg Y, Mandel M, Bar-On YM, Bodenheimer O, Freedman L, Haas EJ, Milo R, Alroy-Preis S, Ash N, Huppert A (2021) Waning immunity after the Bnt162b2 vaccine in Israel. The New England Journal of Medicine 385: E85. https://doi.org/10.1056/NEJMoa2114228
- Granados-Riveron JT, Aquino-Jarquin G (2021) Engineering of the current nucleoside-modified Mrna-Lnp vaccines against Sars-Cov-2. Biomedicine & Pharmacotherapy 142: e111953. https://doi. org/10.1016/j.biopha.2021.111953
- Hall VG, Ferreira VH, Ku T, Ierullo M, Majchrzak-Kita B, Chaparro C, Selzner N, Schiff J, Mcdonald M, Tomlinson G, Kulasingam V, Kumar D, Humar A (2021) Randomized trial of a third dose of mrna-1273 vaccine in transplant recipients. The New England Journal of Medicine 385: 1244–1246. https://doi.org/10.1056/NE-JMc2111462
- Hirotsu Y, Amemiya K, Sugiura H, Shinohara M, Takatori M, Mochizuki H, Omata M (2021) Robust antibody responses to the Bnt162b2 Mrna vaccine occur within a week after the first dose in previously infected individuals and after the second dose in uninfected individuals. Frontiers in Immunology12: e722766. https://doi.org/10.3389/ fimmu.2021.722766
- Ioannou GN, Locke ER, Green PK, Berry K (2022) Comparison of moderna versus Covid-19 vaccine outcomes: a target trial emulation study in the U.S. Veterans affairs healthcare system. Eclinicalmedicine 45: e101326. https://doi.org/10.1016/j.eclinm.2022.101326
- Lasagna A, Bergami F, Lilleri D, Percivalle E, Quaccini M, Alessio N, Comolli G, Sarasini A, Sammartino JC, Ferrari A, Arena F, Secondino S, Cicognini D, Schiavo R, Lo Cascio G, Cavanna L, Baldanti F, Pedrazzoli P, Cassaniti I (2022) Immunogenicity and safety after the third dose of Bnt162b2 anti-Sars-Cov-2 vaccine in patients with solid

tumors on active treatment: a prospective cohort study. Esmo Open 7: e100458. https://doi.org/10.1016/j.esmoop.2022.100458

- Moreira ED, Kitchin N, Xu X, Dychter SS, Lockhart S, Gurtman A, Perez JL, Zerbini C, Dever ME, Jennings TW, Brandon DM, Cannon KD, Koren MJ, Denham DS, Berhe M, Fitz-Patrick D, Hammitt LL, Klein NP, Nell H, Keep G, Wang X, Koury K, Swanson KA, Cooper D, Lu C, Türeci Ö, Lagkadinou E, Tresnan DB, Dormitzer PR, Şahin U, Gruber WC, Jansen KU (2022) Safety and efficacy of a third dose of Bnt162b2 Covid-19 vaccine. The New England Journal of Medicine 386: 1910–1921. https://doi.org/10.1056/NEJMoa2200674
- Naruse H, Ito H, Izawa H, Sarai M, Ishii J, Sakaguchi E, Murakami R, Ando T, Fujigaki H, Saito K (2021) Immunogenicity of Bnt162b2 Mrna Covid-19 vaccine in patients with cardiovascular disease. Journal of Clinical Medicine 10: e5498. https://doi.org/10.3390/ jcm10235498
- Pal R, Bhadada SK, Misra A (2021) Covid-19 vaccination in patients with diabetes mellitus: current concepts, uncertainties and challenges. Diabetes & Metabolic Syndrome: Clinical Research & Reviews, 15: 505–508. https://doi.org/10.1016/j.dsx.2021.02.026
- Papadokostaki E, Tentolouris A, Anastasiou IA, Psichogiou M, Iliaki E, Eleftheriadou I, Hatzakis A, Tentolouris N (2022) Immunogenicity of Sars-Cov-2 Bnt162b2 vaccine in people with diabetes: a prospective observational study. Vaccines 10: e382. https://doi.org/10.3390/ vaccines10030382
- Park JY, Kim J-H, Lee IJ, Kim HI, Park S, Hwang YI, Jang SH, Jung K-S (2022) Covid-19 vaccine-related interstitial lung disease: a case study. Thorax 77: 102–104. https://doi.org/10.1136/thoraxjnl-2021-217609
- Romero-Ibarguengoitia ME, Rivera-Salinas D, Hernández-Ruíz YG, Armendariz-Vázquez AG, González-Cantú A, Barco-Flores IA, González-Facio R, Montelongo-Cruz LP, Del Rio-Parra GF, Garza-Herrera MR, Leal-Meléndez JA, Sanz-Sánchez MÁ (2022) Effect of the third dose of Bnt162b2 vaccine on quantitative Sars-Cov-2 spike 1–2 igg antibody titers in healthcare personnel. PLoS ONE 17: e0263942. https://doi.org/10.1371/journal.pone.0263942
- Rosenberg ES, Dorabawila V, Easton D, Bauer UE, Kumar J, Hoen R, Hoefer D, Wu M, Lutterloh E, Conroy MB, Greene D, Zucker HA (2021) Covid-19 vaccine effectiveness in New York State. The New England Journal of Medicine 386: 116–127. https://doi.org/10.1056/ NEJMoa2116063
- Saadh MJ, Jaber SA (2022) Efficacy of Covid-19 vaccines. Microbial Pathogenesis 171: e105729. https://doi.org/10.1016/j.micpath.2022.105729
- Saciuk Y, Kertes J, Mandel M, Hemo B, Shamir Stein N, Ekka Zohar A (2022) Vaccine effectiveness against Sars-Cov-2 infection: findings from a large observational study in Israel. Preventive Medicine 155: e106947. https://doi.org/10.1016/j.ypmed.2021.106947

- Self WH, Tenforde MW, Rhoads JP, Gaglani M, Ginde AA, Douin DJ, Olson SM, Talbot HK, Casey JD, Mohr NM, Zepeski A, Mcneal T, Ghamande S, Gibbs KW, Files DC, Hager DN, Shehu A, Prekker ME, Erickson HL, Gong MN, Mohamed A, Henning DJ, Steingrub JS, Peltan ID, Brown SM, Martin ET, Monto AS, Khan A, Hough CL, Busse LW, Ten Lohuis CC, Duggal A, Wilson JG, Gordon AJ, Qadir N, Chang SY, Mallow C, Rivas C, Babcock HM, Kwon JH, Exline MC, Halasa N, Chappell JD, Lauring AS, Grijalva CG, Rice TW, Jones ID, Stubblefield WB, Baughman A, Womack KN, Lindsell CJ, Hart KW, Zhu Y, Mills L, Lester SN, Stumpf MM, Naioti EA, Kobayashi M, Verani JR, Thornburg NJ, Patel MM (2021) Comparative effectiveness of Moderna, and Janssen (Johnson & Johnson) vaccines in preventing Covid-19 hospitalizations among adults without immunocompromising conditions - United States, March-August 2021. Mmwr Morbidity and Mortality Weekly Report 70: 1337-1343. https://doi. org/10.15585/mmwr.mm7038e1
- Skowronski DM, Setayeshgar S, Febriani Y, Ouakki M, Zou M, Talbot D, Prystajecky N, Tyson JR, Gilca R, Brousseau N, Deceuninck G, Galanis E, Fjell CD, Sbihi H, Fortin E, Barkati S, Sauvageau C, Naus M, Patrick DM, Henry B, Hoang LMN, De Wals P, Garenc C, Carignan A, Drolet M, Sadarangani M, Brisson M, Krajden M, De Serres G (2021) Two-dose Sars-Cov-2 vaccine effectiveness with mixed schedules and extended dosing intervals: test-negative design studies from British Columbia and Quebec, Canada. Clinical Infectious Diseases. https://doi.org/10.1101/2021.10.26.21265397
- Spitzer A, Angel Y, Marudi O, Zeltser D, Saiag E, Goldshmidt H, Goldiner I, Stark M, Halutz O, Gamzu R, Slobodkin M, Amrami N, Feigin E, Elbaz M, Furman M, Bronstein Y, Chikly A, Eshkol A, Furer V, Mayer T, Meijer S, Melloul A, Mizrahi M, Yakubovsky M, Rosenberg D, Safir A, Spitzer L, Taleb E, Elkayam O, Silberman A, Eviatar T, Elalouf O, Levinson T, Pozyuchenko K, Itzhaki-Alfia A, Sprecher E, Ben-Ami R, Henig O (2022) Association of a third dose of Bnt162b2 vaccine with incidence of Sars-Cov-2 infection among health care workers in Israel. Jama 327: 341–349. https://doi.org/10.1001/jama.2021.23641
- Tartof SY, Slezak JM, Fischer H, Hong V, Ackerson BK, Ranasinghe ON, Frankland TB, Ogun OA, Zamparo JM, Gray S, Valluri SR, Pan K, Angulo FJ, Jodar L, Mclaughlin JM (2021) Effectiveness of Mrna Bnt162b2 Covid-19 vaccine up to 6 months in a large integrated health system in the Usa: a retrospective cohort study. The Lancet 398: 1407–1416. https://doi.org/10.1016/S0140-6736(21)02183-8
- Tartof SY, Slezak JM, Puzniak L, Hong V, Frankland TB, Ackerson BK, Takhar HS, Ogun OA, Simmons SR, Zamparo JM, Gray S, Valluri SR, Pan K, Jodar L, Mclaughlin JM (2022) Effectiveness of a third dose of Bnt162b2 Mrna Covid-19 vaccine in a large us health system: a retrospective cohort study. The Lancet Regional Health – Americas 9: e100198. https://doi.org/10.1016/j.lana.2022.100198